
RGB Laser Light and Bluetooth Speaker 18 Projections Outdoor Effect Light RGBW 240V







## **LASER X-39P5D BK**

RGBW 240V Quicklink: Q5B95

General

Colour Black
Construction Aluminium
IP Rating IP65

**Dimensions** 

Diameter 108mm Height 220mm Length 150mm

Electrical

Voltage 240V

Laser Light 18 Pattern Projector Outdoor Effect Light, illuminates any garden or outdoor area with decorative shapes. Ideal for Parties. It includes a Bluetooth speaker, to play music straight from your phone, anywhere. Please note; only one laser can be connected to a device at a time.

The plug and play system makes it easy to install, just plug in and point in the desired location, eliminating the need for setting up complicated string lights during the festive period.

Includes a mains plug transformer for powering a single laser light.

A remote is included with this product.

Please Note: This transformer must be enclosed within a waterproof outdoor enclosure.

## **Features**

- Easy to install, package includes base and spike, this light can be installed on a wall, ground or inserted in your garden.
- Fitting has large heat sink for excellent heat dissipation.
- Bluetooth speaker, play music from your phone.
- Garden lighting for walls, floors, buildings.
- Suitable for indoor and outdoor use, great for parties
- Waterproof design, easy for yard decoration
- Aluminum body, strong structure, plug and play system.


## **Product Video**

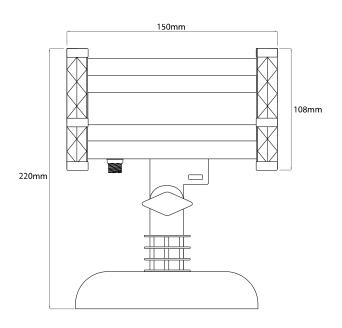


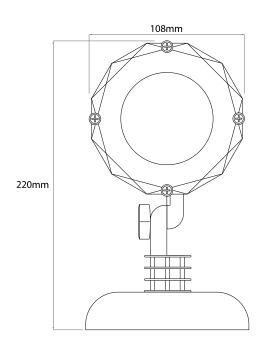
Page 1 of 2



## **Product Video - Bluetooth Speaker**







- 1. Turn on/off.
- 2. (voice Voice control mode syncs the lighting pattern with the music. Press the button once to enter voice control mode. Press it again to exit the voice control mode. If you turn off the light or exit voice control mode again. Press these keys.

(⊝/⊚/⊝/ you can exit the voice control mode.

- 3. (Auto) Return to the default program.
- 4.  $\bigcirc R$   $\bigcirc G$   $\bigcirc B$  Are the buttons to change each colour.

  - G Control green lighting ON/OFF;
- B Control blue lighting ON/OFF;
- 5. (Flash) There are two options: Strobe/ Stop Strobe.
- 6. 3 Themed groups of different patterns





- 1. (Stop) "Stop" button is only suitable for pausing patterns. (Stars, Xmas, Halloween)
- 1. Only for moving lighting, there are three options: slow, fast, static.
  - Control slow and static; (+) Control fast
- 1. If you need to use timer, press the Dight strobe twice to be sure.

Page 2 of 2

(Voice) (Auto

(R)(G)(B)(Flash)